

# **Telycam Explore SE**






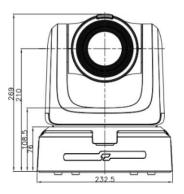


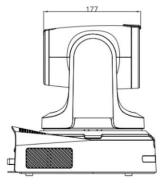
#### **Outdoor Housing Compatibility**

• HD12: Fixed Bracket (0.0 in. Standoffs)



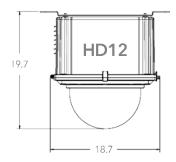
## **Camera Specifications (mm)**

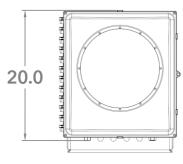


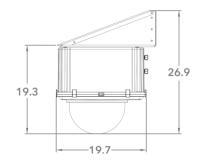


Power Input	PoE++, 12VDC
Maximum Power Consumption	30 W
Operating Temperatures	-10°C to +50°C
Weight	4.6 kg
Dimensions (L x W x H)	264 x 232.5 x 269 (mm)

## Housings Drawings (in.)







#### Dotworkz

9340 Stevens Rd Santee, CA 92071 Sales Inquiries sales@dotworkz.com www.dotworkz.com **2025 Dotworkz.** Measurements and configurations are modeled for accuracy, but customers should verify fit and adjust as needed for optimal results in their unique setup.