

Panasonic AW-UE150







Outdoor Housing Compatibility

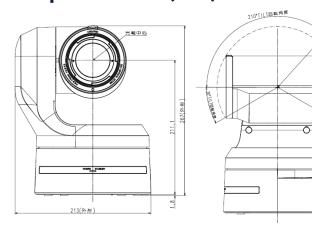
• **HD12:** 0.5 in. Standoffs

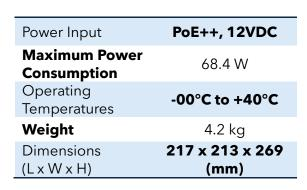
o Standoff Combination: 1/2"



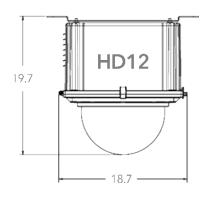
TILT回転中心

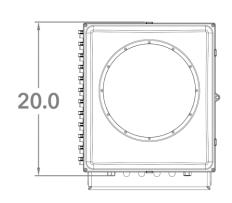
Camera Specifications (mm)

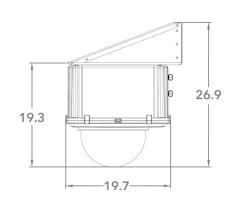




Housings Drawings (in.)







Dotworkz 9340 Stevens Rd Santee, CA 92071

Sales Inquiries sales@dotworkz.com www.dotworkz.com

2025 Dotworkz. Measurements and configurations are modeled for accuracy, but customers should verify fit and adjust as needed for optimal results in their unique setup.