

# **BirdDog P200**








### **Outdoor Housing Compatibility**

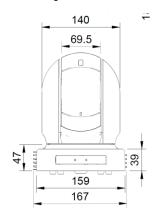
- **D2 & D3:** External Lens + Bottom Mounting + 4.125 in. Standoffs
  - Standoff Combination: 3/8" + 1 ½" + 1 ½" + 3¼"

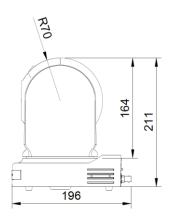


- HD12: 4.25 in. Standoffs
  - Standoff Combination: 1 ½" + 1 ½" + ¾" + ½"



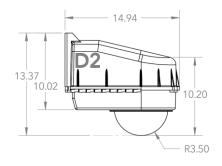
## **Camera Specifications (mm)**

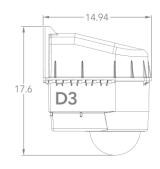


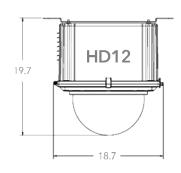


Power Input	PoE+, 12VDC
Maximum Power Consumption	19.7 W
Operating Temperatures	-10°C to +50°C
Weight	2.0 kg
Dimensions (L x W x H)	195 x 164 x 214 (mm)

# **Housings Drawings (in.)**







#### **Dotworkz** 9340 Stevens Rd Santee, CA 92071

**Sales Inquiries** sales@dotworkz.com www.dotworkz.com

**2025 Dotworkz.** Measurements and configurations are modeled for accuracy, but customers should verify fit and adjust as needed for optimal results in their unique setup.