
# Panasonic AW-HE40



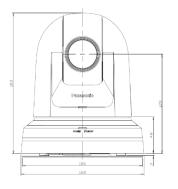


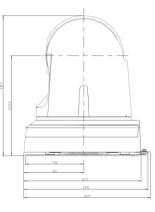
## **Outdoor Housing Compatibility**

- D2 & D3: External Lens + Bottom Mounting + 2.75 in. Standoffs
  - Standoff Combination: **1**" + **1**" + **3**4"



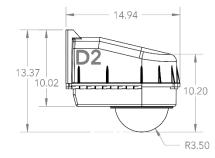
## **Camera Specifications (mm)**

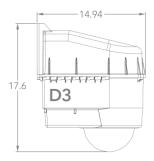




| Power Input                  | PoE+, 12VDC             |
|------------------------------|-------------------------|
| Maximum Power<br>Consumption | 14.4 W                  |
| Operating<br>Temperatures    | -20°C to +50°C          |
| Weight                       | 1.5 kg                  |
| Dimensions<br>(L x W x H)    | 166 x 160 x 186<br>(mm) |

## Housings Drawings (in.)





#### Dotworkz

9340 Stevens Rd Santee, CA 92071

### Sales Inquiries

sales@dotworkz.com www.dotworkz.com **2024 Dotworkz.** Measurements and configurations are modeled for accuracy, but customers should verify fit and adjust as needed for optimal results in their unique setup.