

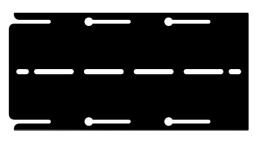




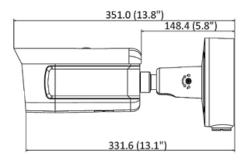


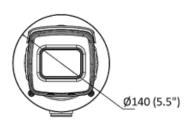
Outdoor Housing Compatibility

• STXL: Sled Camera Bracket + Custom L Bracket (Made to Order)



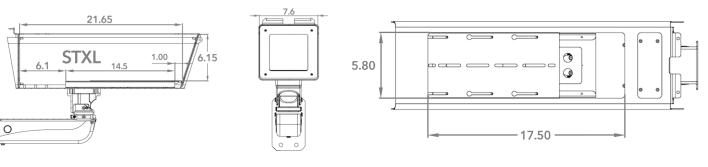
Camera Specifications (mm, (in.))





| Power Input | PoE, 12VDC |
|------------------------------|-------------------------|
| Maximum Power Consumption | 14.28 W |
| Operating Temperatures | -40°C to +60°C |
| Weight | 1.95 kg |
| Dimensions (L x W x H) | 190 x 180 x 405 (mm) |

Housings Drawings (in.)



Dotworkz

9340 Stevens Rd Santee, CA 92071

Sales Inquiries

sales@dotworkz.com www.dotworkz.com **2024 Dotworkz.** Measurements and configurations are modeled for accuracy, but customers should verify fit and adjust as needed for optimal results in their unique setup.