



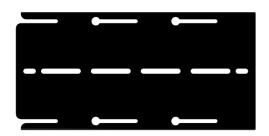




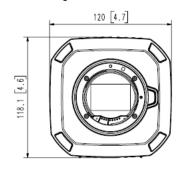


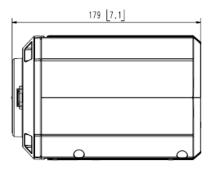
Outdoor Housing Compatibility

• **STXL:** Sled Camera Bracket



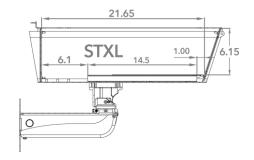
Camera Specifications (mm, [in.])

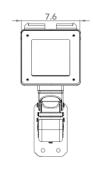


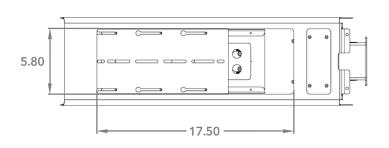


Power Input	PoE+, 12VDC
Maximum Power Consumption	30 W
Operating Temperatures	-00°C to +45°C
Weight	2.1 kg
Dimensions (L x W x H)	179 x 120 x 118.1 (mm)

Housings Drawings (in.)







Dotworkz 9340 Stevens Rd Santee, CA 92071